

Winnebago County Health Department COVID-19 Weekly Data Summary

August 12, 2022

COVID-19 WEEKLY SNAPSHOT FOR WINNEBAGO COUNTY

Community Level:

MEDIUM

At this level since 7/21/22

<u>Cases per Day</u> (7-Day Average):

60

+5 cases on avg. since 8/4/22

Hospitalizations in Fox Valley:

26

+3 patients Since 8/4/22

Key Points:

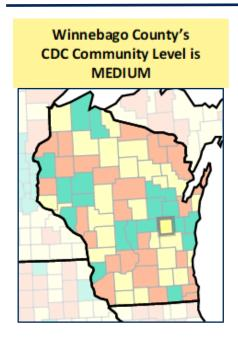
- Our CDC community level is <u>MEDIUM</u>.
- Case rate increased 6% compared to the previous week.
- Cases are rising, which indicates increased risk of community transmission.
- General recommendations (click each statement for more information):
 - o #KnowBeforeYouGo <u>Test before going to group events to help protect others.</u>
 - Get tested if you are ill or suspect exposure.
 - Vaccinate or get your booster if you are not up to date.
 - o <u>If you are at high risk for severe illness speak with your health care provider about</u> precautions you can take.
 - o Consider wearing a mask if you are in contact with someone who is high risk.

Vaccines now available for children 6 months & older!



Visit www.wcvaccine.org for local vaccination locations.

WINNEBAGO COUNTY CDC COMMUNITY LEVEL



Community Recommendations:

- Talk with your health care provider about wearing a mask in public if you are immunocompromised or at high risk for severe diseases.
- Consider wearing a mask while indoors if you live with someone at high risk or come into contact with someone who is high risk.
- Get tested if you have symptoms or were exposed. Stay home if you are sick and waiting for results.
- Get vaccinated. Staying up to date on your COVID-19 vaccines is the best thing you can do, no matter the community level.

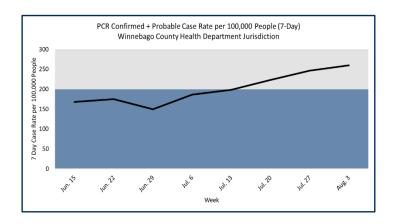
Current Community Level Metrics for Winnebago County:

- Case rate per 100,000 population: 274.57
- New COVID-19 admissions per 100,000 population: 9.8
- % staffed inpatient beds, patients with confirmed COVID-19: 6.4%

Find additional information about Community Level on our website.

7 DAY CASE RATE FOR PCR CONFIRMED + PROBABLE CASES

WINNEBAGO COUNTY HEALTH DEPARTMENT JURISDICTION



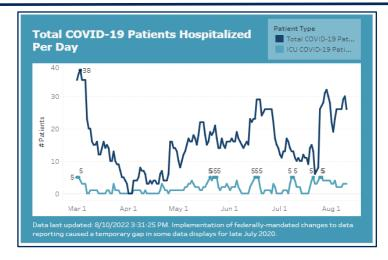
260.2
Cases per
100,000 people

246.5 Previous

week



HOSPITALIZATIONS IN FOX VALLEY HERC REGION **I**



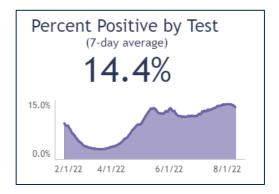
26

Number of patients hospitalized 23

Previous week



PERCENT POSITIVITY FOR WISCONSIN (PAST 7 DAYS)



14.4%

Percent

Positivity

current week

15.1%

Percent

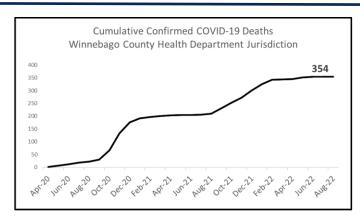
Positivity

previous week



Click here for testing locations in Winnebago County.

NEW DEATHS OCCURING IN THE PAST 4 WEEKS



354
Total deaths in our jurisdiction

+0
Deaths
in the past
4 weeks

Additional COVID-19 Information:

WCHD COVID-19 Webpage NEW! CDC Guidance: Schools & Child Care Programs

COVID-19 Vaccination Locations and Resources CDC Variant Tracker

Weekly Data Summaries COVID-19 Testing Locations and Resources

<u>Situation Update</u> <u>CDC Community Level</u>

WI DHS COVID Data

New York Times Winnebago County Data

Vaccination Data Wastewater Surveillance Data

Staying up to date with COVID-19 <u>vaccines</u>, getting <u>tested</u> if you have symptoms or were <u>exposed</u>, and <u>isolating</u> if infected continue to be important tools in reducing spread of the virus.

Questions? Call the COVID Hotline at 920-232-3026.